El-2000 Balancing Machine Datasheet

ERBESSD INSTRUMENTS°



Characteristics

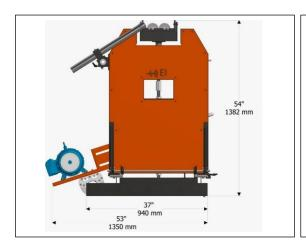
- 2-Plane balancing without trial weights (SBS).
- Variable speed (speed driver included).
- Easy Adjustable pulleys (manually).
- 3 liberty axes on each pedestal.
- Simple settings for transmission set & pedestals.
- 2 Separable bench-frames with levelers.
- Soft bearing suspensions to minimize mechanical losses.
- Axial supports included.
- Auto-aligned rollers.
- Sealed accelerometers to avoid corrosion.
- Autocalibration for interface and sensors.
- Very Low balancing speed.
- SBS prepared to use Negative Load Supports (optional).
- Control module & balancing kits (optionals).

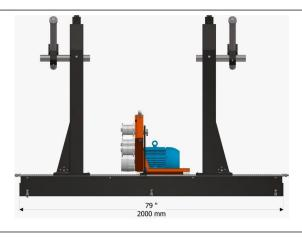
El-2000 | Balancing Machine

EI-2000 Balancing Machine can balance all kinds of rotors up to 2000 kg. Whether they are rollers, electric rotors, crankshafts, fans and more, its Soft Bearing Suspensions are strong & light to allow high sensitivity on vibration measurements.

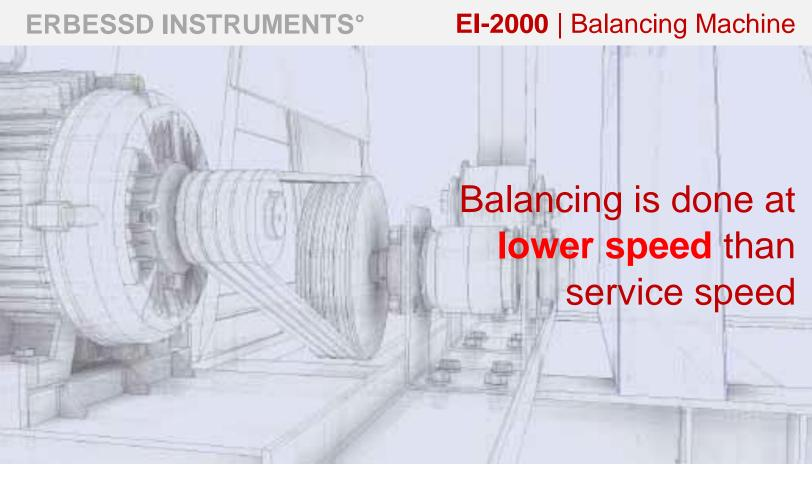
Technical Specs

Min-Max Load to Balance using SBS	5 - 2000 kg / 11 - 4400 lb	
method		
Maximum Load per Pedestal	1000 kg / 2200 lb	
Maximum Rotor Diameter with	1828 – 2286 mm / 72 – 90 in	
Transmission in – out of pedestals		
Dimensions Long X Width X Height (2	(2x)1000 x 1320 x 1382 mm /	
separable bench frames for long rotors)	(2x)39.4 x 52 x 54 in	
Weight of machine (standard package)	435 kg / 959 lb	
Max. SBS oscillation displ. (Pk-Pk)	22 mm / 0.9 in	
Min-Max shaft diameter (Recommended)	12 - 200 mm / 0.5 - 7.9 in	
Max. elevation height for SBS leveler	20 mm / 0.8 in	
Min-Max dist. between pedestals with the	152 - 1550 mm / 6 - 61 in	
2 benches together		
Transmission type & belt width	Flat belt – 50 mm / 2 in	
Lubrication	Type-I (manual)	
Precision	+/- 0.01 mm/s – G0.4	
Accelerometer Sensitivity	100mV/G (opt. 500mV/G)	
ISO 2953 Seq. Unbal. Reduction	Unbal. Reduction 95%	
Residual Imbalance (mechanics ++)	0.2 g.mm/kg	
Motor features	5.6 kW – 7.5 hp, 220-440V, 3ph, 4p	
VFD / Speed Inverter (select voltage 220V	Included 5.6 kW / 7.5 hp	
or 440V with PO)		
Min. Balancing Speed RPM using SBS	450 RPM	
SBS Calibration Coeff. (with NLS)	30.6 (+5.6)	



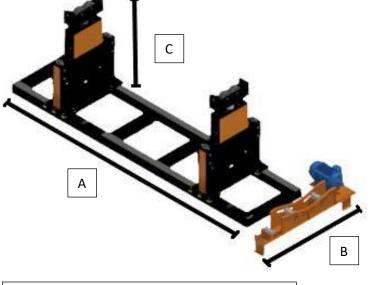




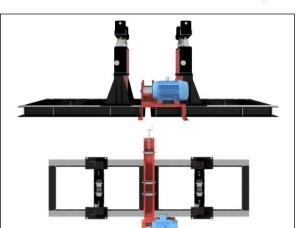



Mounting Configurations

Dimensions



Α	2000 mm / 78.7 in
В	1320 mm / 52 in
С	1382 mm / 54.4 in





Configuration for long rotors when bench frames are separated.

EI-2000 | Balancing Machine

DigivibeMX M10

An **easy-to-use** system designed specifically for all our **Balancing Machines**.

The software includes 2 balancing modes:

- No-trial weights (SBS)
- Influence Coefficients

 (with trial weights, in-situ
 balancing).



Software Features

- Balancing without Trial Weights (SBS).
- Balancing Calculator ultra-easy-to-use.
- Plug&Play DAQ interface.
- Balance speeds from 120 to 150'000 RPM.
- Manual and Guides in English.

- 2 Polar charts.
- Balancing Reports with tendency graphs.
- Compatible with other formats (ANL, ASCII, WAV).
- 2 Accelerometers + 1 tachometer included.
- 3 Activation license, NO annual fee.
 - * tablet not included in the standard kit.

Includes:

1x 4-Channel Interface INT4-GX400



2x Accelerometers **AC500-2P**



1x Laser Tachometer OP20-5P



3 LEMO 5-pin Connectors

2-plane simultaneous readings

Up to 4 mono-axial accelerometers

Sample Rate: 48kHz

Protection grade: IP67

Power supply: 5V

Dimensions: 67x74x22mm

Weight: 100g

Dyn. Impact: 80G (max 5000G)

Freq. Resp: (+/- 3dB): 0.32Hz-13kHz

Sensitivity: 100mV/G +/- 10%

Power supply: 18-30V 5mAcc

Oper. Temp: -50°C a 121°C

Protection grade: IP68

Connector: 2-pin MIL

Weight: 50g Stainless (w/o mgnt)

Freq. Resp: 1 – 5000Hz Power supply: 5V – 10mA

Oper. Distance: 20cm – 5m Oper. Temp: -10 to 50°C

Protection: IP60 III

Analogic output

Weight: 60g

Material: Nylon

ERBESSD INSTRUMENTS®

WORLDWIDE toll-free (English) +1-877-223-4606

ENGLISH (USA)
Sales, Service & Support Engineer
+1-518-874-2700
info@erbessdreliability.com

SPANISH & FRENCH
Ventas, Servicio & Soporte Técnico
+52 55-6280-7654 / +52 999-469-1603
info@erbessd-instruments.com

BUY ONLINE:

www.erbessd-instruments.com

ALL IMAGES ARE FOR ILLUSTRATIVE PURPOSES ONLY. THE FINAL PRODUCT MAY VARY DEPENDING ON THE VERSION AND/OR THE IMPROVEMENTS MADE TO THE DEVICES OR COMPONENTS.